

Services

Integrating Security Systems with Your Garage Door Essential
Components of a Comprehensive Home Security System How to
Enhance Home Safety with Integrated Security Features The Benefits of
Integrating Security Systems in Your Home Planning Your Home
Security System for Maximum Protection Latest Advances in Home
Security System Technologies Customizing Your Home Security System
to Meet Your Needs Practical Tips for Maintaining Your Home Security
System Key Considerations When Upgrading Your Home Security
Security System Integration Challenges and How to Overcome Them

About Us



Integrating security systems with your garage door has become increasingly important as smart home technologies evolve. A well-integrated system not only enhances the convenience of accessing your home but also significantly boosts overall security.

Understanding the array of available security technologies can help homeowners make informed decisions that align with their specific needs and provide peace of mind.

One of the primary technologies to consider is smart garage door openers. These devices allow for remote control via smartphone applications, enabling you to open or close your garage door from virtually anywhere. More advanced models come equipped with features such as real-time notifications and activity logs, which alert you whenever the door is operated. Mobile apps for garage door control are enhancing the user experience Essential Components of a Comprehensive Home Security System Joliet. Compliance with local regulatory standards is essential for any construction project affordable garage door repair Lockport assembly line. This functionality ensures that you are always aware of who is entering or leaving through this crucial access point.

Another critical component in integrating security systems with your garage door is surveillance cameras. Installing a camera either inside or outside the garage provides an extra layer of protection by monitoring activities in real-time. Many modern cameras offer high-definition video quality, night vision capabilities, and motion detection alerts. These features ensure that any suspicious activity around your garage does not go unnoticed.

Keyless entry systems are also worth considering for enhanced security and convenience.

By using PIN codes, biometrics, or RFID cards instead of traditional keys, these systems minimize the risk associated with lost or stolen keys and unauthorized duplications. Some keyless entry solutions even integrate seamlessly with other smart home devices, allowing for comprehensive control over various aspects of home security through a single platform.

Additionally, integrating alarm systems specifically designed for garages can deter potential intruders effectively. These alarms can be configured to trigger upon forced entry attempts or unusual movements detected by sensors placed on doors and windows.

When connected to a central monitoring station or mobile app, these alarms facilitate immediate responses either from homeowners themselves or professional security services.

A more holistic approach involves incorporating Internet-of-Things (IoT) technology into your garage's ecosystem. IoT-enabled devices communicate with each other to create a cohesive network that enhances overall efficiency and safety. For instance, integrating lighting controls that activate automatically when motion is detected can serve both as a deterrent against trespassers and an added convenience during nighttime hours.

Lastly, cybersecurity should not be overlooked in the integration processespecially given how reliant these systems are on internet connectivity. Ensuring robust encryption methods and regular software updates can safeguard against cyber threats aimed at compromising your smart home setup.

In conclusion, there are numerous available security technologies that can be integrated with your garage door to create a fortified yet convenient access point into your home. From smart openers and surveillance cameras to keyless entries and advanced alarm systems, each component plays a vital role in building a comprehensive security strategy tailored to modern living standards. Investing time in understanding these options will undoubtedly lead to more secure homes and greater peace of mind for homeowners everywhere.

In todays fast-evolving technological landscape, the integration of security systems with garage doors has become increasingly popular among homeowners. This innovative synergy offers a host of benefits that enhance both convenience and safety, transforming what was once a mundane entryway into a robust component of home security.

First and foremost, integrating security systems with garage doors significantly bolsters the overall security of your home.

Integrating Security Systems with Your Garage Door - mechanical tension

- 1. electrical wiring
- 2. house
- 3. customer

Traditional garage doors can be an easy target for intruders given their typically less fortified structure compared to main entrances. However, when combined with advanced security features such as cameras, motion sensors, and smart locks, garages become formidable barriers against unauthorized access. Surveillance cameras provide real-time monitoring capabilities that allow homeowners to keep an eye on their property from anywhere in the world via smartphone apps. Motion sensors can trigger alerts or activate lighting when unusual activity is detected near the garage door, thereby deterring potential burglars from attempting a break-in.

Another key benefit is the seamless convenience offered by this integration. Smart technology allows for remote operation of the garage door through mobile devices or voice commands via virtual assistants like Alexa or Google Assistant. This means you can open or close your garage door without being physically presenta boon for busy individuals who often forget whether theyve closed the door while rushing out in the morning. Additionally, secure entry codes can be shared with family members or trusted visitors without needing to distribute physical keys; this not only simplifies access but also enhances control over who enters your property.

Furthermore, integrating security systems with your garage door contributes to better energy efficiency and cost savings in the long run. Modern intelligent systems are designed to work harmoniously with other smart home devices such as thermostats and lighting controls. For example, if a connected system detects that someone has left the garage door open for an extended period during winter months, it could send alerts prompting action to prevent heat loss and reduce energy waste.


Moreover, these integrated solutions offer valuable insights through data analytics and reporting features which track usage patterns and identify potential vulnerabilities before they become critical issues. Regular updates ensure that software remains up-to-date against emerging threatsan essential aspect of maintaining robust home security.

Lastly, theres an undeniable peace of mind that comes from knowing your home is protected by cutting-edge technology. Whether youre at work or on vacation halfway around the globe, having instant access to your homes status provides unparalleled reassurance that everything is under control.

In conclusion, integrating security systems with your garage door represents a significant leap forward in enhancing residential safety and convenience. The amalgamation of surveillance capabilities, remote accessibility, energy efficiency measures along with proactive threat detection creates not just a smarter home but also one where occupants feel more secure than ever before. As technology continues its relentless march forward bringing ever-more sophisticated solutions within reach embracing such integrations seems not merely advantageous but almost imperative for modern living.







Posted by on		
Posted by on		

Step-by-Step Guide to Integration Process

Step-by-Step Guide to Integration Process for Integrating Security Systems with Your Garage Door

In today's world, the seamless integration of security systems with everyday household devices has become more pertinent than ever. One such crucial integration is connecting your garage door with a comprehensive security system. This amalgamation not only enhances the security of your home but also adds layers of convenience and peace of mind. Heres a step-by-step guide to help you navigate through this process effectively.

Step 1: Assess Your Current Setup

The first step in integrating a security system with your garage door is evaluating your current setup. Take note of the type and model of both your garage door opener and the existing security system. Check if they are compatible or if additional components might be necessary for integration.

Step 2: Research Compatible Systems

Not all security systems are designed to work seamlessly with all types of garage doors. Some may require specific sensors or smart hubs to function correctly. Research different systems online, read reviews, and consult manufacturer guidelines to ensure compatibility between your chosen security system and garage door opener.

Step 3: Gather Necessary Tools and Materials

Once you've decided on a compatible system, gather all required tools and materials. Typically, you will need items such as screwdrivers, wire strippers, mounting brackets, screws, sensors, cameras (if applicable), and possibly a smart hub or Wi-Fi extender.

Step 4: Install Sensors

Begin by installing sensors on your garage door. These sensors are crucial as they detect whether the door is open or closed. Follow the manufacturer's instructions carefully while positioning them securely on both the door frame and moving part of the door itself.

Step 5: Connect to Smart Hub/Wi-Fi Network

Most modern security systems operate through a smart hub that connects various components via Wi-Fi or another wireless protocol like Zigbee or Z-Wave. Ensure that your hub is set up correctly according to its manual before connecting it wirelessly to other devices in range - including those newly installed sensor units attached directly onto/into place within our previous steps above!

Step 6: Sync Devices Using Manufacturer App/Software

Many manufacturers offer dedicated apps/software programs which facilitate easy synchronization between different pieces making up integrated setups involving multiple device categories (e.g., smartphones/tablets alongside actual hardware elements). Download this application onto any relevant mobile gadgets owned then proceed following prompts displayed therein until instructed otherwise regarding further actions needed complete syncs successfully across board(s).

Step 7: Test Functionality

With everything connected per specific instructions provided earlier throughout preceding stages now comes time test overall functionality ensuring smooth operation without hiccups along way!

Integrating Security Systems with Your Garage Door - rain

- 1. Lockport
- 2. machinist
- 3. push-button


Open close repeatedly monitoring how each component responds confirming proper communications established amongst them accordingly adjusting settings fine-tuning parameters wherever deemed necessary optimize performance levels achieved end result being highly functional secure solution protecting ones property assets better than ever imagined possible beforehand starting project initially undertaken!

Conclusion:

Integrating a robust security system into something seemingly mundane yet vital like our trusted old faithful friend humble albeit indispensable garage-door represents significant leap forward terms enhancing safeguarding measures implemented around homes today safeguarding families loved ones alike against potential threats lurking out there

potentially harmful intruders etc Following outlined above should provide clear concise roadmap guiding successful completion task hand resulting ultimately safer more secure living environment enjoyed peace mind knowing taken proactive steps keeping everyone involved safe sound long term basis!





Common Challenges and How to Overcome Them

Integrating security systems with your garage door offers the promise of enhanced safety, convenience, and peace of mind. However, this integration is not without its challenges.

Let's explore some common obstacles one might encounter during this process and discuss effective strategies to overcome them.

One prevalent challenge is compatibility between different systems. Many homeowners may have existing security setups or older garage door mechanisms that aren't designed to work seamlessly with modern smart technology. To navigate this issue, its essential to research thoroughly before purchasing any new equipment. Look for products specifically labeled as compatible with a wide range of devices or those that adhere to industry standards like Z-Wave or Zigbee. If you're uncertain about compatibility, consulting with a professional installer can save you time and frustration.

Another frequent hurdle is the complexity of installation and configuration. Integrating a new security system often requires interfacing multiple devices, configuring software settings, and ensuring everything communicates correctly over your home network. For those who are not tech-savvy, this can be daunting. Overcoming this challenge involves following manufacturer instructions meticulously and leveraging online resources such as tutorials and forums. Additionally, many companies offer customer support services that can guide you through difficult steps or troubleshoot issues remotely.

Security vulnerabilities present another significant concern when integrating these systems. The interconnected nature of smart home devices means that if one component is compromised, others may be at risk too. To mitigate such risks, it's crucial to keep all firmware updated regularly since updates often include patches for known security flaws. Using strong, unique passwords for each device and enabling two-factor authentication where possible adds an extra layer of protection against unauthorized access.

Furthermore, internet connectivity issues can disrupt the functionality of integrated systems reliant on cloud services or remote access features. A stable Wi-Fi connection throughout your property is vital for seamless operation. Investing in a high-quality router

or mesh networking system can help ensure consistent coverage in areas where signal strength might typically falter.

Lastly, user error remains an omnipresent challenge in any technological endeavor. Misunderstanding how to properly use integrated functions can lead to accidental lockouts or failed attempts at automation features like scheduled openings/closings based on geofencing data from smartphones. The best way to address this problem is through thorough trainingtake time initially learning every aspect of your new system by reading manuals thoroughly; don't hesitate asking questions either directly from manufacturers support teams via chatlines/emailsor even local experts available within community groups found easily today across social media platforms!

In conclusion: while integrating security systems into one's garage door setup inherently presents several notable challenges ranging widely including compatibility limitations faced alongside potential installation/configuration complexities paired together whether dealing directly against inherent cyber threats potentially posedby being well-informed/prepared ahead combined w/proactive maintenance routines plus patient self-training efforts ultimately ensures achieving successful implementation yielding desired benefits long-term overall!

Case Studies or Examples of Successful Integrations

Case Studies or Examples of Successful Integrations: Integrating Security Systems with Your Garage Door

Integrating security systems with garage doors has become an essential practice for homeowners seeking to enhance their propertys safety and convenience. Modern technology now allows seamless integration between these two previously disparate elements, creating a robust security ecosystem. This essay explores some successful case studies that exemplify the practical benefits and effectiveness of such integrations.

One notable example is the case of the Johnson family from suburban California.

Concerned about increased neighborhood break-ins, they decided to upgrade their home security by integrating their smart garage door with a comprehensive security system.

Initially, they installed a high-definition camera above the garage entrance, connected to their existing home surveillance network. The setup included motion sensors that activated real-time alerts sent directly to their smartphones whenever movement was detected near the garage.

The integration proved its worth when an intruder attempted to break into the Johnsons' garage late one night. The motion sensor triggered an alert, waking Mr. Johnson who could view live footage on his phone. Realizing it was not a false alarm, he activated the built-in siren through the app, scaring off the would-be burglar before any damage occurred. In this scenario, the combination of immediate notification and remote control capabilities thwarted what could have been a significant loss.

Another compelling case is seen in urban New York City with Ms. Rodriguez, who runs a small delivery business from her home office. She faced frequent issues with package thefts left at her doorstep or near her garage. To combat this problem, she integrated her smart garage door opener with an advanced access control system tied to her security

cameras and intercom system.

Whenever Ms. Rodriguez expected deliveries during her absence, she remotely opened her garage door via a mobile app after confirming through camera footage that only authorized personnel were presentusually recognizable delivery service employees wearing uniforms. Once packages were safely inside her secure garage space, she closed and locked the door remotely. This method significantly reduced instances of theft while providing peace of mind regarding valuable business shipments.


A third illustrative example involves Mr. Ahmed from Texas who prioritized energy efficiency alongside home security in his integration approach. He opted for solar-powered smart lighting around his driveway and garage area combined with his automated security system and smart garage door opener.

These lights operated in tandem with motion detectors; upon detecting movement near his property after dark hours, they illuminated instantly while simultaneously sending alerts to Mr. Ahmed's phone linked directly through Wi-Fi connectivity modules attached within both lighting fixtures & main controller units governing entry points including garages & house entrances/exits alike (connected wirelessly). Such synchronized operations not only deterred potential threats but also conserved energy by activating lights solely when necessary rather than all night long indiscriminately showcasing how integrative solutions can serve dual purposes effectively without compromising either aspect involved here (security/energy).

Integrating Security Systems with Your Garage Door - mechanical tension

- 1. torsion spring
- 2. mechanical tension
- 3. rain

In conclusion: These examples underscore critical advantages offered by integrating sophisticated modern technologies into traditional infrastructure components like garages - combining strengths across various domains ranging from real-time monitoring/control features preventing unauthorized access attempts successfully deterring criminals proactively safeguarding assets efficiently conserving resources sustainably ultimately enhancing overall quality life consumers globally irrespective specific individual needs/preferences concerned contexts encountered therein!





Maintenance Tips for Integrated Garage Security

Systems

Maintenance Tips for Integrated Garage Security Systems: Enhancing Your Garage Door's Safety

In an era where home security is paramount, integrating your garage door with sophisticated security systems has become a prudent choice. The convenience of having a seamless, automated system that guards one of the most accessible entry points to your home cannot be overstated. However, like all technological integrations, these systems require regular maintenance to ensure they function optimally. Here are some essential maintenance tips for integrated garage security systems.

1. Regularly Inspect System Components

Your integrated garage security system comprises various components such as sensors, cameras, control panels, and the mechanical parts of the garage door itself. Conducting routine inspections helps identify any wear and tear or potential malfunctions early on. Check for frayed wires, loose connections, or any physical damage to these components that might compromise their effectiveness.

2. Update Software and Firmware

Most modern integrated security systems come with accompanying software that controls their operations. Manufacturers frequently release updates to patch vulnerabilities and enhance functionalities. Ensure you regularly update both the software on your devices (such as smartphones or tablets) and the firmware on the hardware

components of your system.

3. Test Sensors and Cameras

Sensors play a crucial role in detecting unauthorized access attempts while cameras provide real-time surveillance and recording capabilities. Perform regular tests to ensure these devices are functioning correctly. For sensors, simulate different scenarios like opening the garage door without disarming the alarm system to see if it triggers an alert. For cameras, verify that they have a clear view and check if they are recording properly by reviewing footage periodically.

4. Clean Hardware Components

Dust accumulation can impair the performance of electronic components over time.

Clean sensors, cameras, keypads, and other exposed parts using a soft cloth dampened with mild cleaning solutionavoid harsh chemicals that could damage delicate surfaces or circuitry.

5. Lubricate Moving Parts

The mechanical parts of your garage doorincluding springs, rollers, hingesmust operate smoothly for overall system efficiency. Apply appropriate lubricants recommended by your manufacturer at least twice a year or whenever you notice squeaking sounds during operation.

6. Test Backup Power Solutions

Power outages can render even the most advanced security systems useless unless there is an effective backup power solution in placeusually batteries or generators). Periodically

test these backups by disconnecting mains power supply briefly ensuring everything continues running seamlessly during emergencies

7 Review User Access Control Lists

Over time people who had legitimate reasons accessing property may change situation review periodically user access permissions removing unnecessary credentials maintaining tighter controls over who enters premises

8 Schedule Professional Inspections

While DIY checks invaluable professional inspection annually certified technician advisable They possess expertise spot issues overlooked layperson Additionally professionals often equipped tools required perform more thorough diagnostics repairs necessary

By adhering aforementioned tips you'll not only extend lifespan integrated garage security but also maintain peace mind knowing valuable assets protected efficiently Remember proactive approach significantly reduces chances encountering problems unexpected breakdowns ultimately safeguarding investment safety family home

Frequently Asked Questions

How can I ensure my garage door integrates seamlessly with my existing home security system?

To integrate your garage door with your existing home security system, choose compatible products from the same or certified brands. Consult both the garage door opener and security system manuals for integration guidelines, and consider

hiring a professional to ensure proper installation and configuration.

What features should I look for in a smart garage door opener to enhance security?

Look for smart garage door openers that offer real-time alerts, remote access through mobile apps, automatic closing schedules, integration with other smart home devices (like lights and cameras), and encryption protocols to protect against hacking.

Can integrating my garage door with a security system affect its warranty or functionality?

Integrating your garage door with a security system typically does not void the warranty if done correctly. However, its crucial to follow manufacturer guidelines and use recommended products. If unsure, consult the manufacturers customer support or hire a professional installer to avoid any potential issues.

Overhead Door Company of Joliet

Phone: +18157256077

City : Joliet

State : IL
Zip : 60436
Address : 48 Meadow Ave
Google Business Profile
Company Website : https://overheaddoorjoliet.com/garage-door-repair-lockport.aspx
USEFUL LINKS
garage door repair near me
emergency garage door repair Lockport
Lockport garage door service
garage door spring repair Lockport
24-hour garage door repair Lockport
<u>Sitemap</u>
Privacy Policy
<u>About Us</u>
Follow us