
• Services

Integrating Security Systems with Your Garage Door Essential Components of a Comprehensive Home Security System How to Enhance Home Safety with Integrated Security Features The Benefits of Integrating Security Systems in Your Home Planning Your Home Security System for Maximum Protection Latest Advances in Home Security System Technologies Customizing Your Home Security System to Meet Your Needs Practical Tips for Maintaining Your Home Security System Key Considerations When Upgrading Your Home Security Security System Integration Challenges and How to Overcome Them



• About Us

In an increasingly interconnected world, the sanctity of our homes remains paramount. While we invest in robust security systems to protect our dwellings, it is equally crucial to ensure that these systems are perpetually functioning at their best. Regularly testing your security system stands as a practical and indispensable measure for maintaining optimal home security.

First and foremost, regular testing helps identify any potential malfunctions or weaknesses in your security setup. Community engagement initiatives by garage door companies can strengthen local ties and build trust Key Considerations When Upgrading Your Home Security carport. Energy savings from efficient home fixtures can add up significantly over time garage door maintenance Lockport security. Security systems, like all technological devices, can suffer from wear and tear over time. Components may degrade, batteries might deplete, or software could become outdated. By routinely checking each part of the systembe it sensors, cameras, alarms, or control panelsyou can promptly address any issues before they compromise your safety.

Moreover, consistent testing ensures that you remain familiar with your systems operation. Familiarity breeds efficiency; by regularly interacting with your security apparatus, you reinforce your understanding of its functions and features. This familiarity is invaluable during emergencies when swift action is required. Knowing which buttons to press or procedures to follow without hesitation can make a substantial difference in resolving critical situations effectively.

Additionally, regular tests offer an opportunity to update and upgrade components where necessary. Technology evolves rapidly; newer models of cameras or alarm systems often come with enhanced features such as better resolution or smarter detection algorithms. Through periodic assessments of your current setups performance against contemporary standards, you can decide when its time for an upgrade to maintain cutting-edge protection for your home. Regular testing also plays a significant role in maintaining trust within the household. Everyone living under one roof should feel confident in their homes security measures. **pricing** By demonstrating diligence through routine checks and maintenance tasks, you provide reassurance not just to yourself but also to family members who rely on these protections daily.

Furthermore, many insurance policies stipulate that homeowners must keep their security systems in good working order as part of the coverage agreement. Neglecting this responsibility could potentially result in denied claims should a breach occur due to faulty equipmentan oversight easily avoided through regular system evaluations.

Testing does not have to be complex or overly technical either; most modern systems come equipped with self-diagnostic tools and user-friendly interfaces designed precisely for homeowner use without requiring professional intervention every single time something needs checking.

To sum up: regularly testing your home security system isn't merely about ensuring gadgets work correctlyit embodies proactive vigilance towards safeguarding what matters most: our homes and loved ones within them! Routine checks help pinpoint vulnerabilities early on while fostering familiarity with operational intricacies a blend essential for both everyday peace-of-mind & preparedness during unforeseen events alike!

In today's fast-paced digital age, the security of our homes extends beyond physical locks and alarms. An integral part of maintaining a robust home security system is updating security codes and passwords frequently. This seemingly simple practice plays a critical role in safeguarding your personal space from potential intrusions and cyber threats.

The cornerstone of any secure system lies in its ability to keep unauthorized individuals

out, whether its a sophisticated alarm system or smart home devices connected via Wi-Fi. By regularly changing your security codes and passwords, you create an additional layer of protection that makes it significantly harder for hackers or burglars to gain access. With technological advances, malicious actors have become adept at deciphering static codes over time. Frequent updates disrupt their efforts, ensuring that even if one password is compromised, the window of opportunity remains short-lived.

Moreover, in an era where data breaches are increasingly common, reusing old passwords across multiple platforms can be perilous. A breach on one service could potentially expose all aspects of your digital life if identical credentials are used elsewhereincluding your home security systems. By adopting a routine schedule for updating passwordsperhaps every three monthsyou mitigate this risk substantially.

Implementing frequent updates also encourages better password hygiene. It prompts users to create stronger, more complex combinations rather than relying on easily guessable options like 1234 or password. Utilizing tools such as password managers can simplify this process by generating and storing complex passwords securely, alleviating the burden on memory while enhancing overall security.

Another aspect worth considering is the importance of educating all household members about this practice. Ensuring everyone understands why frequent updates are necessary fosters collective responsibility towards maintaining home safety. Additionally, keeping everyone informed reduces frustration when changes occur and ensures seamless transitions between old and new codes or passwords.

In conclusion, updating your security codes and passwords frequently is not just a recommendation; it's an essential component of modern home security strategy. It acts as a deterrent against unauthorized access attempts and minimizes vulnerabilities arising from data breaches and other cyber threats. As we continue to integrate more technology

into our homesfrom smart locks to interconnected camerasthe need for regular updates cannot be overstated. Taking these proactive steps today helps ensure peace of mind tomorrow, knowing that youve fortified your home's defenses against both traditional and emerging threats.

Posted by on		
Posted by on		
Posted by on		
Posted by on		

Step-by-Step Guide to Integration Process

When it comes to maintaining your home security system, ensuring that all sensors and detectors are functional is a critical step in safeguarding your property. These components act as the eyes and ears of your security setup, detecting unusual activities and triggering alarms that alert you to potential threats. Neglecting their upkeep can compromise the entire system, leaving you vulnerable to intrusions and other risks.

First and foremost, regular testing of each sensor and detector is essential. Most modern security systems come with built-in testing modes that allow homeowners to verify the operation of individual components without setting off false alarms. By scheduling monthly tests, you can quickly identify any malfunctioning parts before they become serious issues. Pay special attention to entry points like doors and windows, as these are often primary targets for intruders.

Batteries play a significant role in keeping wireless sensors operational. Even though some batteries can last several years, it's a good practice to check them every six months. Low battery power can render sensors ineffective just when you need them most. Many systems will provide low-battery alerts, but don't wait for these notifications; proactive checking ensures uninterrupted protection.

Environmental factors also affect sensor functionality. Dust, dirt, and moisture can impair

performance over time. Cleaning sensors periodically with a soft cloth helps maintain their sensitivity. For outdoor detectors exposed to harsh weather conditions, consider additional protective housings or regular inspections after severe weather events.

Firmware updates should not be overlooked either. Manufacturers frequently release updates to improve sensor accuracy or add new features that enhance security protocols. Keeping your system's software up-to-date ensures optimal performance and takes advantage of the latest technological advancements in home security.

Additionally, placement matters significantly when it comes to effectiveness. Ensure that motion detectors cover high-traffic areas adequately but are positioned where pets won't trigger false alarms frequently this fine-tuning makes sure you're alerted only when necessary.


Lastly, professional maintenance checks offer an extra layer of assurance. While DIY tests are beneficial for routine upkeep, having a qualified technician inspect your system annually provides expert insights into its overall health and functionality.


Practical Tips for Maintaining Your Home Security System - pricing

- 1. knowledge
- 2. door
- 3. wall

In conclusion, ensuring all sensors and detectors are functional is vital for maintaining an effective home security system. Regular testing, timely battery replacements,

environmental care, staying updated on firmware releases, proper placement adjustments, and occasional professional inspections collectively form a comprehensive approach to home safety management. By dedicating attention to these details consistently, you create a robust defense mechanism that stands ready against potential threats at all times.





Common Challenges and How to Overcome Them

In our increasingly connected world, maintaining the security of your home has evolved beyond physical locks and alarms to include sophisticated software-driven systems. One often overlooked but crucial aspect of home security is ensuring that both your software and firmware are always up to date. This may seem like a minor detail, but it holds immense significance in safeguarding your home from potential vulnerabilities.

Software and firmware updates are essential for several reasons. First and foremost, they frequently contain patches for security vulnerabilities that have been discovered since the last update. Cybercriminals are constantly finding new ways to exploit weaknesses in systems, and manufacturers respond by releasing updates that fortify these weak points. By failing to update, you leave your system exposed to known threats that could easily be mitigated.

Moreover, updates often bring new features or improvements that enhance the functionality of your security system. These can range from better user interfaces to advanced detection algorithms that make it easier for you to monitor and secure your home effectively. Neglecting these upgrades means you're not taking full advantage of the tools designed to protect you.

Hudson Motor Car Company Another key reason for keeping software and firmware current is compatibility. Modern security systems often integrate with other smart devices in your home, such as cameras, sensors, and even voice assistants like Alexa or Google Home. Updates ensure that all components work seamlessly together. Outdated software might not only cause glitches but also disrupt this integration, potentially compromising overall security.

The process of updating is generally straightforward but varies depending on the device or system in question. For many smart home products, automatic updates can be enabled within the devices settings menua convenient feature that ensures youre always running the latest version without having to think about it. However, some devices might require manual intervention; thus, setting a regular scheduleperhaps once a monthto check for updates can be beneficial.

Its worth mentioning that while keeping software up-to-date is vital, it's equally important not to fall prey to fake update alerts which could be phishing attempts by cybercriminals looking to gain access to your system. Always verify update notifications through official channels or directly via the manufacturer's website.

In summary, regularly updating the software and firmware of your home security system is an indispensable practice in today's digital age. It guards against newly discovered vulnerabilities, enhances functionality with new features and improvements, ensures compatibility with other smart devices in your ecosystem, and ultimately fortifies the safety net around your home environment. Taking a proactive approach towards these updates will provide peace of mind knowing that youre leveraging technology's best defenses against potential threats.

Case Studies or Examples of Successful Integrations

Maintaining clear communication with your security provider is a crucial component of ensuring the effectiveness and reliability of your home security system. This collaborative relationship serves as the backbone for safeguarding your property and loved ones. Heres why and how you should keep those lines of communication open, transparent, and proactive. First and foremost, transparency is key. Your security provider needs to know about any changes in your household that may affect the performance or requirements of your security system. Whether you've adopted a large dog that might trigger motion sensors or you've recently renovated a part of your house, these updates are essential for fine-tuning the system's functionality to suit your current needs. Regularly informing your provider about such changes helps them adjust sensor sensitivity, camera placements, or alarm settings accordingly.

Moreover, staying informed about new features or updates from your security provider can significantly enhance the protection offered by your system. Security technology evolves rapidly; what was state-of-the-art five years ago might now be outdated. Providers often roll out software updates or offer upgrades to hardware that can improve efficiency, add new functionalities like smart home integration, or plug potential vulnerabilities that have been discovered over time. By maintaining regular contact with them, you ensure you're always leveraging the best possible tools to keep intrusions at bay.

Regular check-ins also allow for timely maintenance and troubleshooting. Your security devices are not immune to malfunctionsbatteries die, connections fail, sensors become misaligned. Scheduling routine inspections with your provider ensures any issues are identified and rectified before they compromise your home's security. If you notice anything unusualbeeping alarms without apparent cause, glitches in camera feedsreport it immediately so technicians can diagnose and fix problems swiftly.

In addition to technical aspects, clear communication fosters trust between you and your service provider. Trust is fundamental when someone has access to intricate details about how you protect one of lifes most important investments: your home. When both parties communicate openlywhether through scheduled meetings, periodic emails updating on service status, or even quick phone callsit builds a partnership based on mutual respect and shared goals.

Lastly but importantly is emergency responsiveness; knowing what steps will be taken if an alert is triggered provides peace of mind during critical situations. Discussing response protocols thoroughly beforehand ensures everyone knows their role when seconds countfrom automated emergency notifications sent directly to law enforcement agencies to immediate alerts sent straight to homeowners' phones.

In conclusion, maintaining clear communication with your security provider isn't just good practice; it's a necessity for optimal home protection strategies today where safety concerns constantly evolve alongside technological advancements . Open dialogue keeps both parties aligned toward comprehensive safety solutions tailored specifically around unique household dynamics while fostering long-term relationships built upon reliability trustworthiness efficiency ultimately contributing towards creating safer living environments we all strive achieve within our homes .

Maintenance Tips for Integrated Garage Security Systems

In today's world, ensuring the safety and security of our homes has become more paramount than ever. A home is not just a place where we reside; it's where we create memories, build dreams, and find solace from the external chaos. To protect this sanctuary effectively, one must adopt the principle of "Secure All Entry Points Effectively." This concept isn't merely about installing high-tech gadgets but encompasses practical steps that can be integrated into daily routines to fortify your home's defenses.

Firstly, let's begin with the most obvious entry points: doors. Its surprising how often people overlook the quality of their door locks. Investing in high-quality deadbolts is a fundamental step towards enhancing security. Deadbolts are far more resistant to forced entry compared to standard locks. Additionally, consider installing smart locks that can be controlled remotely via smartphones. These modern devices offer real-time alerts and can be locked or unlocked from anywhere, adding an extra layer of convenience and security.

Windows are another critical entry point that requires attention. While traditional window locks provide basic protection, reinforcing windows with additional measures such as window bars or security film can significantly deter intruders. Security films make it harder for glass to shatter upon impact, buying homeowners precious time in case of an attempted break-in. Moreover, simple actions like always keeping windows locked when not in use cannot be overstated.

Garages are often overlooked yet are vulnerable points in many homes. Whether attached or detached from the main house, garages typically house valuable items and sometimes even provide direct access to living areas. Ensure garage doors have robust locking mechanisms and consider adding motion sensor lights around them to discourage potential intruders lurking in the shadows.

Technology also plays a crucial role in securing all entry points effectively. Installing a

comprehensive home security system that includes surveillance cameras allows you to monitor various parts of your property remotely. Cameras should cover all primary entrances such as front doors, back doors, and ground-floor windows while also focusing on less conspicuous areas like side gates or basement entrances.

Lighting is another practical yet powerful tool for home security. Intruders prefer darkness where they can operate unnoticed; hence good exterior lighting acts as a deterrent by eliminating hiding spots around your propertys perimeter. Motion-activated lights are particularly effective because they draw immediate attention when triggered.

Besides physical barriers and technology enhancements, cultivating good habits among household members contributes significantly to overall home security. Simple practices like not sharing access codes indiscriminately or being cautious about whom you let into your home go a long way toward maintaining secure entry points.

Lastly but equally important is regular maintenance checks on all installed systemslocks wear out over time; batteries powering smart devices need replacement periodically; surveillance cameras require software updates for optimal functioning etceteraensuring everything operates smoothly at all times keeps vulnerabilities at bay

In conclusion Secure All Entry Points Effectively entails adopting both modern technological solutions alongside tried-and-tested methods while fostering vigilant behavior within households By doing so one creates multiple layers defense making it exponentially difficult anyone breach thereby safeguarding what matters most Title: Utilize Proper Lighting Around Your Property

When it comes to maintaining home security, many homeowners focus primarily on advanced alarm systems, surveillance cameras, and robust locks. While these are undoubtedly critical components of a comprehensive security strategy, one often overlooked yet highly effective measure is proper lighting around your property. Thoughtful illumination not only enhances the aesthetic appeal of your home but also serves as a formidable deterrent against potential intruders.

To begin with, proper outdoor lighting can significantly reduce the risk of break-ins by eliminating dark spots where criminals might hide. Burglars typically prefer to operate under the cover of darkness to avoid detection. By strategically placing lights around entry points such as doors and windows, you make it much harder for them to approach your home unnoticed. Motion-activated lights are particularly useful in this regard; they suddenly illuminate an area when movement is detected, startling any would-be intruders and drawing attention to their presence.

Moreover, well-lit pathways and driveways contribute to the overall safety of your property. Adequate lighting helps prevent accidents caused by tripping or falling in poorly lit areas. This is especially important during adverse weather conditions like rain or snow when visibility might be further compromised. Additionally, guests visiting your home will feel more welcomed and secure navigating through brightly lit exteriors. Its also worth noting that modern outdoor lighting solutions offer energy-efficient options such as LED lights and solar-powered fixtures. These choices not only lower electricity costs but also require less maintenance compared to traditional incandescent bulbs. Many smart lighting systems available today can be integrated with your existing home security setup, allowing you to control them remotely via smartphone apps. This means you can adjust the lighting according to specific needs or schedules even when you're away from home.

Furthermore, landscape lighting plays a vital role in highlighting key features of your yard while simultaneously boosting security measures. Illuminating trees, shrubs, and garden elements can create fewer hiding spots for potential intruders while enhancing nighttime curb appeal. For instance, uplighting large trees or placing spotlights on certain architectural features adds depth and dimension to your property while keeping shadowy areas at bay.

In conclusion, utilizing proper lighting around your property is an essential aspect of maintaining an effective home security system. By deterring criminal activity and ensuring safe navigation through illuminated pathways, you create a safer environment for yourself and others who visit your home. With advancements in technology offering energy-efficient and smart solutions, incorporating strategic outdoor lighting into your security plan has never been easier or more beneficial.



Check our other pages :

- How to Enhance Home Safety with Integrated Security Features
- Practical Tips for Maintaining Your Home Security System
- The Benefits of Integrating Security Systems in Your Home
- Integrating Security Systems with Your Garage Door
- Essential Components of a Comprehensive Home Security System

Frequently Asked Questions

How often should I test my garage door security system to ensure its functioning properly?

You should test your garage door security system at least once a month. Regular testing helps identify any issues early, ensuring that your home remains secure.

What are some common signs that my garage door security system needs maintenance or repair?

Common signs include unusual noises during operation, the door not opening or closing consistently, slow response times from remote controls, and visible wear on cables and springs. Addressing these issues promptly can prevent further damage.

Are there any specific features I should look for when upgrading my garage door security system?

When upgrading, consider features like smart technology integration (e.g., smartphone control), automatic locking mechanisms, motion sensors, and alerts for unauthorized access attempts. These enhancements can significantly improve the overall security of your garage. Overhead Door Company of Joliet

Phone: +18157256077

City : Joliet

State : IL

Zip : 60436

Address : 48 Meadow Ave

Google Business Profile

Company Website : https://overheaddoorjoliet.com/garage-door-repair-lockport.aspx

USEFUL LINKS

garage door repair near me

emergency garage door repair Lockport

Lockport garage door service

garage door spring repair Lockport

24-hour garage door repair Lockport

Sitemap

Privacy Policy

About Us

Follow us