

- Configuring toilet rentals for construction sites
 Configuring toilet rentals for construction sites Tailoring sanitation plans
 for music festivals Planning restroom solutions for outdoor weddings
 Customizing multi day event rental packages Coordinating toilet logistics
 for international events Managing service schedules for week long
 conferences Adapting rental units for sports tournaments Providing
 mobile app scheduling for large gatherings Deploying backup units for
 high attendance events Integrating handwashing stations at food festivals
 Aligning rental capacity with expected usage metrics Streamlining event
 planner partnerships for sanitation
- About Us



Okay, lets talk portable toilets. Sounds glamorous, right? But honestly, understanding how people *actually* use these things is key to running a successful rental business, especially when youre trying to match your supply to demand. In a post-2020 world, our Massachusetts sanitizer stations are the unsung heroes of every successful gathering Weekly porta potty service MetroWest Chemical toilets. Think about it: you dont want to be the company that ran out of loos at the county fair, or the one with a field full of unused plastic boxes after a small wedding. That's bad for business, bad for the environment, and frankly, bad for everyone involved.

Analyzing usage patterns isnt just about counting heads. It's about digging a little deeper. Are we talking a construction site versus a music festival? A marathon versus a family reunion? Each event will have vastly different needs. A construction crew might need regular servicing throughout the week, focused around their lunch breaks. A music festival might see peak usage late at night, with a totally different flush-to-attendee ratio. Understanding these nuanced patterns unlocks a whole new level of efficiency.

Consider the data you could collect. Time of day, event type, even weather conditions can influence usage. A sudden downpour might send more people scurrying for cover, impacting usage spikes. And its not just about raw numbers. What about the demographic using the facilities? Are there more families with young children? Maybe you need more units with changing tables. Are you catering to a predominantly female crowd? You might need to adjust the ratio of toilets to urinals.

Ultimately, aligning rental capacity with expected usage metrics isnt just about having enough toilets. Its about having the *right* toilets, in the *right* places, at the *right* times. Its about anticipating needs, minimizing waste, and providing a better, more comfortable experience for everyone. Nobody wants to wait in line longer than they have to, right? And a data-driven approach is the only way to make that a reality. So, next time you see a portable toilet, remember theres probably a lot more thought and planning behind it than you might realize.

Composting Toilets vs. Traditional Portable Toilets: A

Comparative Analysis —

- The Growing Demand for Sustainable Sanitation at Outdoor Events
- o Composting Toilets vs. Traditional Portable Toilets: A Comparative Analysis
- Key Design Considerations for Composting Toilet Systems in a Rental Setting
- Sizing and Capacity Planning for Events of Different Scales
- o Operational Logistics: Waste Management, Maintenance, and Cleaning
- Regulatory Compliance and Permitting for Composting Toilet Use
- o Cost Analysis: Initial Investment vs. Long-Term Savings for Rental Companies

Predicting the demand for rental equipment based on the scale and length of an event is a crucial aspect of aligning rental capacity with expected usage metrics. This process involves analyzing various factors such as the type of event, anticipated attendance, venue size, and duration to determine the appropriate quantity and type of equipment required.

One key consideration is the nature of the event itself. Different types of events have distinct equipment needs. For instance, a large-scale outdoor music festival will require more extensive sound and lighting systems compared to a small corporate meeting. Understanding these nuances allows rental companies to better assess the demand for specific equipment based on the events characteristics.


Another important factor is attendance. The number of people attending an event directly impacts equipment requirements. More attendees typically translate to a greater need for seating, restrooms, heating or cooling units, and other essential amenities. By accurately forecasting attendance figures, rental companies can ensure they provide adequate capacity to comfortably accommodate all guests.


The physical space where an event takes place also plays a significant role in determining equipment needs. Larger venues may necessitate additional lighting and sound equipment to sufficiently cover the area, while smaller spaces might require fewer resources but more precise placement to maximize impact. Venue size further influences requirements for items like tables, chairs, and dance floors.

Lastly, the duration of an event is another critical component in predicting rental demands.

Longer events may require more extensive power supply solutions to keep equipment running smoothly throughout. They may also necessitate additional amenities like catering equipment

if meals are being served over multiple days.
By carefully examining these variables-event type, attendance counts, venue size, and duration-rental companies can effectively forecast demand and align their capacity with expected usage metrics. This strategic approach enables them to meet client needs efficiently while maximizing resource utilization and profitability.
Flush Talk: Portable Sanitation Insights
(
1)





- 1	

Key Design Considerations for Composting Toilet Systems in a Rental Setting

Optimizing Rental Fleet Size to Meet Projected Needs is a crucial aspect of aligning rental capacity with expected usage metrics. This involves carefully analyzing historical data, seasonal trends, and future projections to determine the ideal number of vehicles or equipment required to meet customer demands while minimizing idle time and maximizing profitability.


To begin, rental companies must examine their past rental data, taking into account factors such as peak seasons, off-peak seasons, and any notable events or construction projects that may have impacted demand. This historical analysis helps identify patterns and trends that can inform future fleet size adjustments.

Next, businesses should consider external factors that could influence demand, such as economic conditions, population growth, and changes in local industries. For example, a booming construction industry in a particular area may warrant an increase in heavy equipment rentals, while a decline in tourism could lead to reduced demand for passenger vehicles.

Another key component is gathering data on current and projected fleet utilization. By tracking key performance indicators (KPIs) such as fleet utilization rates, average rental duration, and revenue per unit, companies can identify areas where they may need to adjust their fleet size to better match demand. Advanced analytics tools can help streamline this process by providing real-time insights and forecasts.

In addition to data analysis, its essential for rental companies to maintain flexibility in their fleets. This can be achieved through strategic partnerships with other rental businesses or by implementing a dynamic pricing strategy that adjusts based on supply and demand. By being able to quickly scale up or down in response to changing market conditions, companies can ensure they are always well-positioned to meet customer needs while optimizing their fleet size for maximum profitability.

Ultimately, optimizing rental fleet size requires ongoing monitoring and adaptation. As market conditions evolve and new trends emerge, businesses must remain vigilant in their analysis and willing to make adjustments accordingly. By striking the right balance between supply and demand, rental companies can provide excellent service to their customers while also achieving their financial goals.





Sizing and Capacity Planning for Events of Different Scales

Okay, lets talk about aligning rental capacity with expected usage. It sounds all fancy, but really its just about making sure you have enough bikes, scooters, cars, apartments – whatever youre renting out – to meet the demand, and not too much sitting around collecting dust. The magic ingredient that makes this work *really* well? Real-time usage data.

Think about it. Old-school forecasting uses historical trends, maybe throws in some seasonal adjustments. Thats fine, but its like driving while only looking in the rearview mirror. Real-time data is the windshield. It tells you *right now* whats happening. Are scooters suddenly flying off the shelves downtown because of a street festival? Is nobody renting kayaks because of an unexpected thunderstorm? That historical data isnt going to tell you that until *after* the event.

Implementing adjustments based on this real-time feedback loop is where the rubber meets the road. A smart system can automatically surge pricing when demand spikes, incentivizing users to return rentals to areas with lower usage. It can trigger alerts to reposition vehicles or unlock additional inventory in high-demand areas. Imagine a bike-sharing program that knows a huge concert is letting out near the park. Instead of waiting for complaints about empty docks, they proactively move bikes there, solving the problem before it even happens.

But its not just about reacting to immediate spikes. Analyzing real-time trends can also uncover deeper insights. Maybe you notice that a certain neighborhood consistently has higher evening usage on weekdays. That suggests a need for more capacity in that area, or perhaps a targeted marketing campaign to encourage off-peak usage.

The key is to build a system that not only collects the data but also has the intelligence to interpret it and the flexibility to act on it. This requires a combination of smart algorithms, well-defined operational procedures, and a willingness to experiment and adapt. Its an ongoing process, not a one-time fix.

Ultimately, aligning rental capacity with expected usage, powered by real-time data, isnt just about maximizing profits. Its about providing a better user experience, reducing waste, and creating a more efficient and responsive service. And thats something everyone can appreciate.

About Sewage treatment

Sewage treatment is a kind of wastewater treatment which intends to remove impurities from sewage to produce an effluent that is suitable to discharge to the surrounding atmosphere or an intended reuse application, thereby preventing water pollution from raw sewage discharges. Sewer consists of wastewater from households and organizations and possibly pre-treated industrial wastewater. There are a high variety of sewage treatment processes to pick from. These can vary from decentralized systems (consisting of on-site therapy systems) to big centralized systems entailing a network of pipes and pump terminals (called sewage) which communicate the sewage to a treatment plant. For cities that have a mixed drain, the drains will likewise bring metropolitan runoff (stormwater) to the sewage treatment plant. Sewage therapy usually entails 2 primary stages, called primary and second therapy, while innovative therapy likewise integrates a tertiary treatment phase with polishing processes and

nutrient elimination. Secondary treatment can decrease organic matter (measured as organic oxygen need) from sewage,    using cardio or anaerobic organic procedures. A socalled quaternary therapy action (often referred to as innovative therapy) can likewise be included for the removal of natural micropollutants, such as drugs. This has actually been implemented in major for instance in Sweden. A large number of sewer therapy innovations have actually been created, mostly using biological therapy processes. Layout engineers and decision makers require to consider technical and economical standards of each alternative when choosing a suitable technology.:   215   Usually, the primary criteria for option are: preferred effluent high quality, anticipated building and construction and operating costs, availability of land, power needs and sustainability aspects. In establishing nations and in rural areas with reduced population thickness, sewage is commonly dealt with by numerous on-site cleanliness systems and not communicated in sewers. These systems include septic tanks connected to drain pipes areas, on-site sewage systems (OSS), vermifilter systems and a lot more. On the various other hand, progressed and reasonably expensive sewage treatment plants may consist of tertiary therapy with sanitation and perhaps also a 4th therapy stage to remove micropollutants. At the worldwide degree, an estimated 52% of sewage is dealt with. Nevertheless, sewage treatment rates are highly unequal for different countries all over the world. For instance, while high-income nations deal with roughly 74% of their sewer, creating countries deal with an average of just 4. 2%. The therapy of sewer is part of the area of sanitation. Sanitation additionally includes the administration of human waste and strong waste in addition to stormwater (drainage) administration. The term sewage treatment plant is commonly utilized interchangeably with the term wastewater treatment plant.

About Chemical toilet

A chemical toilet gathers human waste in a holding storage tank and uses chemicals to minimize odors. They do not need a connection to a water system and are used in a variety of scenarios. These toilets are usually, however not constantly, self-supporting and movable. A chemical commode is structured around a relatively little container, which requires constant draining. It is not linked to an opening in the ground (like a pit latrine), nor to a septic system, nor is it plumbed right into a metropolitan system leading to a sewage therapy plant. When the storage tank is emptied, the contents are normally pumped into a hygienic sewage system or straight to a therapy plant. The encased mobile toilets made use of on building and construction sites and at large celebrations such as music celebrations are widely known sorts of chemical bathrooms. As they are typically made use of for brief periods and due to their high costs, they are mostly leased rather than purchased, frequently including maintenance and cleaning. A less complex, unenclosed, chemical commode might be used in outdoor camping, travel trailers (caravans) and on small watercrafts. Numerous chemical commodes make use of a blue dye in the dish water. In the past, disinfection was normally performed by mixing formaldehyde, bleach, or comparable chemicals with the toilet water when purged. Modern formulas are nitrate-based and work naturally.

.

About Portable toilet

A mobile or mobile commode (colloquial terms: thunderbox, porta-john, porta-potty or portaloo) is any type of bathroom that can be moved, some by a single person, some by mechanical equipment such as a truck and crane. A lot of types do not require any kind of pre-existing solutions or framework, such as sewage, and are totally self-contained. The portable commode is used in a selection of situations, for instance in urban slums of creating countries, at festivals, for outdoor camping, on boats, on construction sites, and at movie areas and large outside celebrations where there are no other centers. Most mobile commodes are unisex single units with privacy ensured by an easy lock on the door. Some mobile commodes are little molded plastic or fiberglass mobile rooms with a lockable door and a receptacle to capture the human excreta in a container. A mobile commode is not connected to an opening in the ground (like a pit latrine), nor to a septic system, nor is it plumbed right into a community system causing a sewer treatment plant. The chemical commode is most likely one of the most well-known type of portable bathroom, but other kinds also exist, such as urine-diversion dehydration toilets, composting toilets, container-based commodes, container commodes, freezing commodes and incineration commodes. A bucket commode is a really easy sort of mobile commode.

.

About Royal Porta Johns

Driving Directions in Plymouth County

Driving Directions From 41.962190940536, -71.062396791408 to Royal Porta Johns

Driving Directions From 41.993899425708, -70.969237519389 to Royal Porta Johns

Driving Directions From 42.037078683133, -71.095683087116 to Royal Porta Johns

Driving Directions From 42.087824794018, -71.032065957825 to Royal Porta Johns

Driving Directions From 41.956706192991, -70.947244932575 to Royal Porta Johns

Driving Directions From 41.966173560271, -71.016349126956 to Royal Porta Johns Driving Directions From 41.977946983354, -71.106702320619 to Royal Porta Johns Driving Directions From 41.98289745921, -71.082614111121 to Royal Porta Johns Driving Directions From 42.001817726739, -70.994743771869 to Royal Porta Johns Driving Directions From 42.017142245741, -71.089209913924 to Royal Porta Johns https://www.google.com/maps/dir/?api=1&origin=41.93546892213,-71.02869511131&destination=Royal+Porta+Johns%2C+400+West+St%2C+West+Bridgewat https://www.google.com/maps/dir/?api=1&origin=42.086473458195,-71.046313519152&destination=Royal+Porta+Johns%2C+400+West+St%2C+West+Bridgewa https://www.google.com/maps/dir/?api=1&origin=41.98289745921,-71.082614111121&destination=Royal+Porta+Johns%2C+400+West+St%2C+West+Bridgewa https://www.google.com/maps/dir/?api=1&origin=42.004266148607,-70.934122534022&destination=Royal+Porta+Johns%2C+400+West+St%2C+West+Bridgewa https://www.google.com/maps/dir/?api=1&origin=42.035687330136,https://www.google.com/maps/dir/?api=1&origin=42.023164642531,-

https://www.google.com/maps/dir/?api=1&origin=42.035687330136,-70.967233745267&destination=Royal+Porta+Johns%2C+400+West+St%2C+West+Bridgewal https://www.google.com/maps/dir/?api=1&origin=42.023164642531,-71.173157866377&destination=Royal+Porta+Johns%2C+400+West+St%2C+West+Bridgewal https://www.google.com/maps/dir/?api=1&origin=42.006049870239,-71.046702531056&destination=Royal+Porta+Johns%2C+400+West+St%2C+West+Bridgewal https://www.google.com/maps/dir/?api=1&origin=41.944619078569,-71.076232962468&destination=Royal+Porta+Johns%2C+400+West+St%2C+West+Bridgewal https://www.google.com/maps/dir/?api=1&origin=41.944619078569,-71.076232962468&destination=Royal+Porta+Dohns%2C+400+West+St%2C+West+Bridgewal https://www.google.com/maps/dir/?api=1&origin=41.944619078

https://www.google.com/maps/dir/?api=1&origin=42.122868031807,-71.108053665481&destination=Royal+Porta+Johns%2C+400+West+St%2C+West+Bridgewa

https://www.google.com/maps/dir/?api=1&origin=42.069323325373,-70.99977461376&destination=Royal+Porta+Johns%2C+400+West+St%2C+West+Bridgewat

re	equently Asked Questions
	What factors should we consider when estimating the number of portable toilets needed for an event?
	The type and duration of the event, expected attendance, nature of activities, availability of additional restroom facilities, and local regulations.
	How can we effectively track and analyze usage data to improve future predictions?
	Implement a data collection system to record key metrics such as number of units rented, event type, duration, attendance, and any overflow or shortage incidents. Regularly review this data to identify trends and adjust estimates accordingly.
	What strategies can help us adapt to unexpected changes in usage demands during an event?
	Maintain open communication with event organizers for real-time updates on attendance and crowd conditions. Have additional units on standby or partner with other suppliers for quick delivery if needed. Train staff to monitor unit usage and report early signs of overcapacity or underutilization.

Royal Porta Johns

Phone: 17744442014

City: West Bridgewater

State : MA

Zip : 02379

Address: 400, West Street

Google Business Profile

Company Website: https://royalportajohns.com/

USEFUL LINKS

Porta potty cleaning service Massachusetts

Handicapped portable toilets Rhode Island

Wedding restroom trailer rental Boston

Special event restrooms Hartford County

Portable bathroom rental Plymouth County

Sitemap

Privacy Policy

About Us

Follow us