


- Approaches to Funding Major System Upgrades
 Approaches to Funding Major System Upgrades Understanding Flat Rate
 Pricing vs Hourly Billing Considering Payment Plans for Costly Equipment
 Exploring Credit Options for Mobile Home Repairs Evaluating Interest Rates
 on HVAC Financing Deciding Between Cash Payment and Loan Assistance
 Using Budget Planning to Manage HVAC Expenses Applying for Low Interest
 Home Improvement Loans Strategies for Saving on Seasonal Tune Up Costs
 Discussing Payment Flexibility with HVAC Providers Tracking Monthly
 Expenses to Avoid Overextension Selecting the Right Financing Partner for
 Big Projects
- Reviewing EPA Compliance Requirements for HVAC Work Reviewing EPA Compliance Requirements for HVAC Work Understanding Local Permit Processes for Mobile Home Projects Following Guidelines for Proper Refrigerant Handling Recognizing OSHA Mandates on Workplace Safety Steps for Meeting State Licensing Obligations Checking Zoning Rules for External AC Installations Ensuring Adequate Ventilation to Meet Code Standards Maintaining Indoor Air Quality Through Compliance Importance of Safety Gear for HVAC Technicians Documenting Work to Verify Code Adherence Identifying Common Violations During Inspections Coordinating with Local Authorities for Larger Renovations

About Us



Evaluating the costs and benefits of major system upgrades is a crucial aspect for any organization aiming to stay competitive in today's rapidly evolving technological landscape. Energy-efficient HVAC units can significantly reduce utility costs in mobile homes **mobile home hvac** screen reader. The decision to undertake a significant upgrade involves not only understanding the financial implications but also assessing how these changes align with the strategic goals of the organization. To navigate this complex process, various approaches to funding such upgrades must be considered, each offering unique advantages and challenges.

One common approach is self-funding, where an organization utilizes its internal resources and reserves to finance the upgrade. This method allows for greater control over the project, as there is no need to rely on external stakeholders or adhere to their constraints. However, self-funding can also strain an organization's cash flow and limit its ability to invest in other areas simultaneously. It requires careful financial planning and forecasting to ensure that resources are available without compromising other critical operations.

Another approach is securing external financing through loans or lines of credit. This option enables organizations to spread out the cost of the upgrade over time, making it more manageable from a cash flow perspective. Furthermore, interest rates may be favorable depending on market conditions, which could lead to relatively low borrowing costs. The downside is that taking on debt increases financial risk and may affect an organization's creditworthiness if not managed properly.

Strategic partnerships or joint ventures present another viable funding avenue. By collaborating with other entities that have a vested interest in the upgrade's success, organizations can share both costs and risks associated with implementation. These partnerships can bring in additional expertise and resources that might not be available internally. However, aligning objectives and managing relationships between partners requires clear communication and well-defined agreements.

Government grants or subsidies represent another potential source of funding for system upgrades, particularly if they align with broader economic or social objectives such as improving infrastructure or enhancing cybersecurity capabilities. While these funds do not typically require repayment, they often come with stringent criteria and reporting requirements that demand diligent compliance.

Moreover, organizations might explore innovative funding models like crowdfunding or equity financing as part of their strategy for major system upgrades. Crowdfunding taps into collective contributions from individuals who support the project's vision, while equity financing involves selling a stake in the company in exchange for capital infusion. Both methods offer opportunities for engagement with new investors but require robust marketing strategies and a willingness to share future profits.

Ultimately, choosing an appropriate funding approach necessitates a comprehensive evaluation of both immediate needs and long-term impacts on organizational sustainability. Decision-makers must weigh factors such as cost-effectiveness, risk tolerance, strategic alignment, and potential return on investment when considering different options.

In conclusion, evaluating the costs and benefits of major system upgrades is inherently linked with identifying suitable approaches to fund these initiatives effectively. Whether opting for self-funding or exploring external sources like loans or partnerships-or even pursuing less conventional routes-each path offers distinct advantages contingent upon organizational circumstances and goals. A thoughtful consideration encompassing financial prudence alongside strategic foresight will serve as a cornerstone for successful system enhancement endeavors.

In the modern business landscape, major system upgrades are crucial for maintaining competitiveness and operational efficiency. Whether it's updating software systems, replacing outdated hardware, or integrating new technologies, these upgrades often come with significant financial demands. Among the various approaches to funding such capital-intensive projects, traditional funding methods like loans and credit options remain prominent due to their accessibility and structured nature.

Loans have long been a cornerstone of business financing. They provide a straightforward mechanism for companies to secure large sums of money necessary for system upgrades. Banks and financial institutions offer various loan products tailored to meet different business needs. Term loans, for example, provide a lump sum amount that businesses repay over a set period with interest. This predictability in repayment schedules allows companies to plan their finances effectively without disrupting cash flow.

One of the primary advantages of using loans as a traditional funding method is ownership retention. Unlike equity financing where businesses may need to give up part ownership in exchange for funds, loans allow companies to retain full control over their operations and strategic decisions. Furthermore, interest payments on business loans are often tax-

deductible, providing an additional financial incentive.

Credit options also play a vital role in financing major system upgrades. Business lines of credit offer flexibility by providing access to funds up to a certain limit that can be drawn upon as needed. This is particularly beneficial for incremental upgrade projects where costs may not be fully predictable at the outset. With revolving lines of credit, businesses only pay interest on the amount borrowed rather than the entire credit limit, making it an efficient way to manage variable expenses associated with system upgrades.

However, both loans and credit options require careful consideration of terms and conditions. Interest rates, fees, collateral requirements, and repayment terms can vary widely among lenders and financial products. Businesses must conduct thorough due diligence to ensure that they select the most cost-effective option aligned with their financial health and long-term goals.

Despite the rise of alternative funding sources such as crowdfunding or venture capital in recent years, traditional methods like loans and credits continue to hold their ground due to their reliability and established frameworks within the financial industry. For many organizations embarking on major system upgrades, these conventional avenues provide not just funds but also confidence through tried-and-tested processes.

In conclusion, while there are numerous approaches available when it comes to funding major system upgrades, traditional methods like loans and credit options remain indispensable tools in a company's financial arsenal. By leveraging these resources wisely-balancing risk with opportunity-businesses can achieve technological advancements that propel them toward future growth while maintaining fiscal responsibility today.

More About Us



What Yelp Says About Us

Mobile Home Hvac Service

How to reach us Mobile Home Hvac Repair

Posted by on		
Posted by on		
Posted by on		

Government Grants and Incentive Programs for Energy Efficiency

In the modern quest for sustainability, energy efficiency has emerged as a linchpin in combating climate change and reducing our carbon footprint. Governments worldwide are recognizing the importance of this transition and have rolled out various grants and incentive programs to support major system upgrades. These initiatives aim not only to encourage individuals and businesses to adopt more energy-efficient practices but also to facilitate larger-scale infrastructural changes that can lead to significant environmental benefits.

At the heart of these programs is the principle of financial assistance. By alleviating the initial cost burden associated with upgrading systems, governments make it economically feasible for entities to pursue energy efficiency. Grants often cover a substantial portion of project costs, allowing recipients to implement cutting-edge technologies that might otherwise be out of reach due to budget constraints. For instance, replacing outdated HVAC systems or installing advanced insulation can drastically reduce energy consumption in buildings, yet these projects can be prohibitively expensive without external funding support.

Incentive programs often take the form of tax credits or rebates, rewarding individuals and organizations post-implementation. These incentives create a compelling financial case for adopting sustainable practices by reducing overall expenditure on energy bills and offering returns through governmental reimbursements or deductions. As such, they serve as powerful motivators for continuous improvement in energy management strategies.

Public-private partnerships also play a crucial role in funding major system upgrades under government grant schemes. By collaborating with private sector stakeholders, governments can leverage additional expertise and resources, amplifying the impact of public funds. This collaborative approach not only extends the reach of these programs but also fosters innovation by involving industry leaders who are at the forefront of developing new technologies.

Furthermore, performance-based incentives are gaining popularity as an effective approach within these programs. By tying financial rewards to measurable improvements in energy efficiency, governments ensure that funds drive tangible outcomes rather than merely subsidizing projects without accountability. This results-oriented strategy encourages recipients to strive for maximum efficiency gains while fostering a culture of continuous evaluation and improvement.

However, accessing these grants and incentives often requires navigating complex application processes and meeting stringent eligibility criteria-factors that can deter potential participants. To address this barrier, some governments have implemented streamlined procedures or offer technical assistance to guide applicants through the process effectively.

In conclusion, government grants and incentive programs represent vital tools in promoting energy efficiency through major system upgrades. By reducing upfront costs and providing ongoing financial benefits, these initiatives help overcome economic hurdles associated with adopting sustainable solutions. Through strategic collaborations and performance-based rewards, they ensure impactful outcomes while encouraging innovation across sectors. As we continue our journey toward a more sustainable future, such programs will undoubtedly remain

pivotal components in achieving global energy goals.



Exploring Private SectorInvestment Opportunities

Title: Exploring Private Sector Investment Opportunities: Approaches to Funding Major System Upgrades

In the ever-evolving landscape of modern infrastructure, the necessity for major system upgrades is an inescapable reality. Whether it be updating aging transportation networks, enhancing energy grids, or revolutionizing digital communications systems, the demand for substantial investment is undeniable. Traditionally, such large-scale projects have been funded through public sector initiatives and government budgets. However, with increasing budget constraints and competing priorities, there has been a significant shift towards exploring private sector investment opportunities to fund these essential upgrades.

The private sector's involvement in funding major system upgrades offers several advantages that cannot be overlooked. One of the most compelling benefits is access to substantial capital resources that can be mobilized swiftly compared to traditional governmental processes. Private investors are often willing to finance projects in exchange for returns on their investments, allowing for faster implementation of critical infrastructure enhancements.

Moreover, private sector participation brings a wealth of expertise and innovation to the table. Many corporations possess cutting-edge technologies and skilled professionals who can offer innovative solutions to complex infrastructural challenges. By collaborating with private entities, governments can leverage this expertise to optimize project outcomes and ensure that system upgrades are both future-proofed and efficient.

One approach to attract private sector investment is through Public-Private Partnerships (PPPs). These arrangements allow governments and private companies to share risks and rewards while working together towards common goals. PPPs can take various forms, including build-operate-transfer models or joint ventures where responsibilities are clearly delineated between partners. This collaborative framework not only reduces financial burdens on the public sector but also promotes transparency and accountability in project execution.

Another avenue for engaging private investors is through green finance initiatives focused on sustainable development goals. As global awareness regarding environmental sustainability grows, there is an increasing appetite among investors for projects that align with eco-friendly practices. Funding mechanisms such as green bonds or climate funds incentivize investments in renewable energy systems or sustainable transport infrastructure by offering attractive returns while contributing positively towards environmental conservation efforts.

Furthermore, unlocking potential from institutional investors like pension funds presents a promising opportunity for financing major system upgrades. These long-term oriented entities seek stable returns over extended periods-aligning well with infrastructure projects characterized by predictable cash flows generated over decades of operation.

To successfully attract private sector investment opportunities for funding major system upgrades requires careful planning coupled with robust regulatory frameworks aimed at safeguarding investor interests while ensuring equitable distribution of benefits across stakeholders involved-inclusive growth remains paramount amidst economic considerations driving decision-making processes concerning infrastructural development initiatives nationwide globally alike!

In conclusion: embracing partnership possibilities inherent within collaborations involving both governmental bodies alongside those representing diverse facets comprising corporate landscapes worldwide today signifies pivotal step forward if we aim achieve ambitious infrastructural metamorphosis necessary sustain our societies' needs tomorrow without placing undue strain upon limited public resources alone!

Crowdfunding as a Community-Based Funding Approach

In the rapidly evolving landscape of financial innovation, crowdfunding has emerged as a dynamic community-based funding approach, offering a novel solution to the perennial challenge of financing major system upgrades. Traditionally, such large-scale projects have relied on conventional funding mechanisms like bank loans, government grants, or corporate investments. However, these methods often come with significant limitations, including bureaucratic red tape, stringent eligibility criteria, and the burden of interest payments. In contrast, crowdfunding leverages the collective financial power of communities to breathe life into ambitious projects that might otherwise struggle to secure necessary resources.

At its core, crowdfunding taps into the democratization of finance by enabling individuals from diverse economic backgrounds to contribute financially to projects they believe in. This model is particularly appealing for funding major system upgrades because it aligns the interests of project developers with those of the community. By involving local stakeholders in the funding process, project initiators can foster a sense of ownership and commitment among

contributors. This not only helps raise capital but also enhances transparency and accountability as contributors become more invested in ensuring that their funds are utilized effectively.

One compelling example of crowdfunding's potential is its application in upgrading public infrastructure systems-such as transportation networks or renewable energy installations-that directly impact communities' daily lives. Often imbued with local pride and significance, these projects can attract substantial support from residents who stand to benefit directly from improved services or facilities. Moreover, since these contributors are often end-users themselves, they bring valuable insights and feedback that can be instrumental in shaping project outcomes.

Crowdfunding platforms facilitate this process by providing an accessible digital space where project creators can present their ideas and set fundraising goals while potential backers can review proposals and track progress transparently. These platforms create a sense of immediacy and connectivity between fundraisers and supporters through interactive features like updates on milestones reached or challenges encountered during implementation phases.

However, successful crowdfunding for major system upgrades requires careful planning and execution strategies beyond simply setting up an online campaign page. To maximize participation rates among community members-and thus increase available funds-project initiators must cultivate trust through clear communication about objectives; provide realistic timelines; offer tangible incentives; demonstrate past successes if applicable; maintain open channels for dialogue throughout all stages until completion (and even beyond); actively engage with local influencers who may amplify outreach efforts via social media channels.

Furthermore-and perhaps most importantly-they should convey how each contributor's small investment makes them partakers within something much larger than themselves: transforming collective visions into realities capable not only enhancing quality-of-life experiences but potentially paving paths toward sustainable futures too.

Despite its promise though, Crowdfunding does possess inherent risks such as insufficient fundraising leading incomplete endeavors where raised amounts do not fully cover anticipated costs resulting halting construction midway thereby disappointing loyal backers. Also there's risk fraudsters exploiting unsuspecting donors posing legitimate ventures therefore it's crucial due diligence exercised preventing malicious activities tarnishing reputation nascent yet promising modality alternative financing solutions.

In conclusion ,crowdfunding represents exciting frontier addressing pressing needs upgrading systems critical societal advancement through innovative participatory models bridging gaps traditional approaches unable fill alone. Unity strength lies power community coming together common good -a testament human ingenuity resilience facing ever-changing world demands .



Innovative Financing Models: Energy-as-a-Service (EaaS) Contracts

In the ever-evolving landscape of energy management, innovative financing models have become a beacon for organizations seeking to upgrade their systems while mitigating financial risk. One such model, Energy-as-a-Service (EaaS) contracts, is gaining traction as a sustainable and efficient approach to funding major system upgrades. By redefining how energy solutions are delivered and financed, EaaS offers a transformative pathway for businesses aiming to enhance their operational efficiency and environmental responsibility.

At its core, EaaS represents a paradigm shift in the way organizations consume energy. Traditionally, companies faced the burden of substantial upfront capital investments when upgrading their energy systems-whether it involved installing new equipment or enhancing existing infrastructure. This financial strain often deterred many from pursuing necessary upgrades, stalling progress towards more sustainable practices. EaaS contracts circumvent this obstacle by allowing companies to pay for energy services rather than owning the physical assets outright.

Under an EaaS model, third-party service providers assume responsibility for designing, building, financing, and maintaining energy systems tailored to an organization's specific needs. This arrangement effectively transfers the risk and complexity of managing energy infrastructure away from the client. Instead of incurring hefty capital expenditures, companies enter into long-term service agreements where they pay periodic fees based on performance metrics or usage levels. This shift from CAPEX to OPEX not only preserves capital but also aligns costs with actual consumption patterns.

One significant advantage of EaaS contracts lies in their potential to accelerate the adoption of cutting-edge technologies. By leveraging external expertise and resources, businesses can access state-of-the-art solutions without being bogged down by technological obsolescence concerns or maintenance hassles. This fosters an environment where innovation thrives as providers are incentivized to deliver optimal performance throughout the contract's duration.

Moreover, EaaS models inherently encourage sustainability by embedding efficiency improvements into the fabric of business operations. Service providers are motivated to implement environmentally friendly technologies that reduce waste and emissions because their compensation is often tied directly to achieving specified efficiency targets. As a result, organizations adopting EaaS not only benefit financially but also contribute positively to broader environmental goals-a win-win scenario that resonates with today's eco-conscious stakeholders.

While EaaS presents compelling benefits, it is not without challenges. Navigating complex contractual arrangements requires careful consideration of terms related to pricing structures, service levels, and potential risks associated with reliance on third-party providers. Furthermore, each organization's unique requirements necessitate customized solutions that may vary significantly across industries.

Despite these hurdles, the momentum behind EaaS continues unabated as more businesses recognize its strategic advantages in funding major system upgrades sustainably and efficiently. As industries increasingly prioritize sustainability alongside profitability objectives-driven partly by regulatory pressures-the appeal of flexible financing models like EaaS will likely continue growing exponentially.

In conclusion, Energy-as-a-Service contracts epitomize innovative financing approaches poised at revolutionizing how major system upgrades are funded within organizations worldwide. By shifting focus from asset ownership towards service-oriented delivery models grounded in collaboration between clients and specialized providers-businesses stand ready not only meet present-day demands but also shape resilient futures powered by responsible energy management practices that align economic success with ecological stewardship aspirations alike.


About Mobile home

This article is about the prefabricated structure. For the vehicle, see Recreational vehicle. For other uses, see Mobile home (disambiguation).

"Static Caravan" redirects here. For the record label, see Static Caravan Recordings.

"House on wheels" redirects here. For the South Korean variety show, see House on Wheels.

The examples and perspective in this article deal primarily with the United Globe States and do not represent a worldwide view of the subject. You may mage not improve this varticle, discuss the issue on the talk page, or create a new article, as appropriate. (April 2017) (Learn how and when to remove this message)



Mobile homes with detached single car garages

- 0 V
- \circ t
- ∘ е

Part of a series on

Living spaces



Main

- House: detached
- o semi-detached
- o terraced
- Apartment
- o Bungalow
- Cottage
- Ecohouse
- Green home
- Housing project
- Human outpost
- o I-house
- Ranch
- Tenement
- Condominium
- o Mixed-use development
- Hotel
- Hostel
- o Castle
- o Public housing
- Squat
- o Flophouse
- Shack
- o Slum
- Shanty town
- Villa

Issues

- Affordability
- o Affordability in the United States
- Executive housing
- Environmental:
- design
- planning
- o racism
- Environmental security
- Eviction
- Fair housing
- Healthiness
- Homelessness
- Housing crisis
- Housing discrimination
- Housing stress
- Overpopulation
- Housing inequality
- Home ownership
- Luxury apartments
- Ownership equity
- Permit
- Rent
- Subprime lending
- Subsidized housing
- Sustainable:
- architecture
- development
- living
- Sustainable city
- Toxic hotspot
- Vagrancy

Society and politics

- Housing First
- Housing subsidy
- o NIMBY
- o Rapid Re-Housing
- Real estate appraisal
- Real estate bubble
- Real estate economics
- Real estate investing
- o Redlining
- Rent regulation
- Right to housing
- Rent control
- Rent strike
- Tenants union
- YIMBY

Other

- Alternative lifestyle
- Assisted living
- Boomtown
- Cottage homes
- Eco-cities
- Ecovillage
- Foster care
- Green building
- Group home
- Halfway house
- Healthy community design
- Homeless shelter
- Hospital
- Local community
- Log house
- Natural building
- Nursing home
- Orphanage
- Prison
- Psychiatric hospital
- Residential care
- Residential treatment center
- Retirement community
- Retirement home
- Supportive housing
- Supported living

Housing portal

A **mobile home** (also known as a **house trailer**, **park home**, **trailer**, or **trailer home**) is a prefabricated structure, built in a factory on a permanently attached chassis before being transported to site (either by being towed or on a trailer). Used as permanent homes, or for holiday or temporary accommodation, they are often left permanently or semi-permanently in one place, but can be moved, and may be required to move from time to time for legal reasons.

Mobile homes share the same historic origins as travel trailers, but today the two are very different, with travel trailers being used primarily as temporary or vacation homes. Behind the cosmetic work fitted at installation to hide the base, mobile homes have strong trailer frames, axles, wheels, and tow-hitches.

History

[edit]

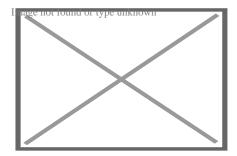
In the United States, this form of housing goes back to the early years of cars and motorized highway travel. [1] It was derived from the travel trailer (often referred to during the early years as "house trailers" or "trailer coaches"), a small unit with wheels attached permanently, often used for camping or extended travel. The original rationale for this type of housing was its mobility. Units were initially marketed primarily to people whose lifestyle required mobility. However, in the 1950s, the homes began to be marketed primarily as an inexpensive form of housing designed to be set up and left in a location for long periods of time or even permanently installed with a masonry foundation. Previously, units had been eight feet or fewer in width, but in 1956, the 10-foot (3.0 m) wide home ("ten-wide") was introduced, along with the new term "mobile home".[2]

The homes were given a rectangular shape, made from pre-painted aluminum panels, rather than the streamlined shape of travel trailers, which were usually painted after assembly. All of this helped increase the difference between these homes and home/travel trailers. The smaller, "eight-wide" units could be moved simply with a car, but the larger, wider units ("ten-wide", and, later, "twelve-wide") usually required the services of a professional trucking company, and, often, a special moving permit from a state highway department. During the late 1960s and early 1970s, the homes were made even longer and wider, making the mobility of the units more difficult. Nowadays, when a factory-built home is moved to a location, it is usually kept there permanently and the mobility of the units has considerably decreased. In some states, mobile homes have been taxed as personal property if the wheels remain attached, but as real estate if the wheels are removed. Removal of the tongue and axles may also be a requirement for real estate classification.


Manufactured home

[edit]

Main article: Manufactured housing



Example of a modern manufactured home in New Alexandria, Pennsylvania. 28 by 60 feet (8.5 m × 18.3 m)




Manufactured home foundation

Mobile homes built in the United States since June 1976, legally referred to as manufactured homes, are required to meet FHA certification requirements and come with attached metal certification tags. Mobile homes permanently installed on owned land are rarely mortgageable, whereas FHA code manufactured homes are mortgageable through VA, FHA, and Fannie Mae.

Many people who could not afford a traditional site-built home, or did not desire to commit to spending a large sum of money on housing, began to see factory-built homes as a viable alternative for long-term housing needs. The units were often marketed as an alternative to apartment rental. However, the tendency of the units of this era to depreciate rapidly in resale value citation needed made using them as collateral for loans much riskier than traditional home loans. Terms were usually limited to less than the thirty-year term typical of the general home-loan market, and interest rates were considerably higher. citation needed In that way, mobile home loans resembled motor vehicle loans more than traditional home mortgage loans.

Construction and sizes

[edit]



Exterior wall assemblies being set in place during manufacture

Mobile homes come in two major sizes, *single-wides* and *double-wides*. Single-wides are 18 feet (5.5 m) or less in width and 90 feet (27 m) or less in length and can be towed to their site as a single unit. Double-wides are 20 feet (6.1 m) or more wide and are 90 feet (27 m) in length or less and are towed to their site in two separate units,

which are then joined. *Triple-wides* and even homes with four, five, or more units are also built but less frequently.

While site-built homes are rarely moved, single-wide owners often "trade" or sell their home to a dealer in the form of the reduction of the purchase of a new home. These "used" homes are either re-sold to new owners or to park owners who use them as inexpensive rental units. Single-wides are more likely to be traded than double-wides because removing them from the site is easier. In fact, only about 5% of all double-wides will ever be moved. [citation needed]


While an EF1 tornado might cause minor damage to a site-built home, it could do significant damage to a factory-built home, especially an older model or one that is not properly secured. Also, structural components (such as windows) are typically weaker than those in site-built homes. [3] 70 miles per hour (110 km/h) winds can destroy a mobile home in a matter of minutes. Many brands offer optional hurricane straps, which can be used to tie the home to anchors embedded in the ground.

Regulations

[edit]

United States

[edit]



Home struck by tornado

In the United States, mobile homes are regulated by the US Department of Housing and Urban Development (HUD), via the Federal National Manufactured Housing Construction and Safety Standards Act of 1974. This national regulation has allowed many manufacturers to distribute nationwide because they are immune to the jurisdiction of local building authorities. [4] [5]: $^{\hat{A}f}^{\hat{A}c}^{\hat{A$

home construction. The codes for building within these wind zones were significantly amended, which has greatly increased their durability. During the 2004 hurricanes in Florida, these standards were put to the test, with great success. Yet, older models continue to face the exposed risk to high winds because of the attachments applied such as carports, porch and screen room additions. Such areas are exposed to "wind capture" which apply extreme force to the underside of the integrated roof panel systems, ripping the fasteners through the roof pan causing a series of events which destroys the main roof system and the home.

The popularity of the factory-built homes caused complications the legal system was not prepared to handle. Originally, factory-built homes tended to be taxed as vehicles rather than real estate, which resulted in very low property tax rates for their inhabitants. That caused local governments to reclassify them for taxation purposes.

However, even with that change, rapid depreciation often resulted in the home occupants paying far less in property taxes than had been anticipated and budgeted. The ability to move many factory-built homes rapidly into a relatively small area resulted in strains to the infrastructure and governmental services of the affected areas, such as inadequate water pressure and sewage disposal, and highway congestion. That led jurisdictions to begin placing limitations on the size and density of developments.

Early homes, even those that were well-maintained, tended to depreciate over time, much like motor vehicles. That is in contrast to site-built homes which include the land they are built on and tend to appreciate in value. The arrival of mobile homes in an area tended to be regarded with alarm, in part because of the devaluation of the housing potentially spreading to preexisting structures.

This combination of factors has caused most jurisdictions to place zoning regulations on the areas in which factory-built homes are placed, and limitations on the number and density of homes permitted on any given site. Other restrictions, such as minimum size requirements, limitations on exterior colors and finishes, and foundation mandates have also been enacted. There are many jurisdictions that will not allow the placement of any additional factory-built homes. Others have strongly limited or forbidden all single-wide models, which tend to depreciate more rapidly than modern double-wide models.

Apart from all the practical issues described above, there is also the constant discussion about legal fixture and chattels and so the legal status of a trailer is or could be affected by its incorporation to the land or not. This sometimes involves such factors as whether or not the wheels have been removed.

North Carolina

[edit]

The North Carolina Board of Transportation allowed 14-foot-wide homes on the state's roads, but until January 1997, 16-foot-wide homes were not allowed. 41 states allowed 16-foot-wide homes, but they were not sold in North Carolina. Under a trial program approved January 10, 1997, the wider homes could be delivered on specific roads at certain times of day and travel 10 mph below the speed limit, with escort vehicles in front and behind.[⁶][⁷] Eventually, all homes had to leave the state on interstate highways.[⁸]

In December 1997, a study showed that the wider homes could be delivered safely, but some opponents still wanted the program to end.[9] On December 2, 1999, the NC Manufactured Housing Institute asked the state Board of Transportation to expand the program to allow deliveries of 16-foot-wide homes within North Carolina.[8] A month later, the board extended the pilot program by three months but did not vote to allow shipments within the state.[10] In June 2000, the board voted to allow 16-foot-side homes to be shipped to other states on more two-lane roads, and to allow shipments in the state east of US 220. A third escort was required, including a law enforcement officer on two-lane roads.[11]

New York

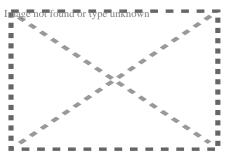
[edit]

In New York State, the Homes and Community Renewal agency tracks mobile home parks and provides regulations concerning them. For example, the agency requires park owners to provide residents with a \$15,000 grant if residents are forced to move when the land is transferred to a new owner. Residents are also granted the right of first refusal for a sale of the park, however, if the owner does not evict tenants for five years, the land sale can go ahead. State law also restricts the annual increase in land lot fee to a cap of 3 percent, unless the landowner demonstrates hardship in a local court, and can then raise the land lot fee by up to 6 percent in a year.[12]

Mobile home parks

[edit]

Main article: Trailer park



Meadow Lanes Estates Mobile Home Park, Ames, Iowa, August 2010, during a flood

Mobile homes are often sited in land lease communities known as trailer parks (also 'trailer courts', 'mobile home parks', 'mobile home communities', 'manufactured home communities', 'factory-built home communities' etc.); these communities allow homeowners to rent space on which to place a home. In addition to providing space, the site often provides basic utilities such as water, sewer, electricity, or natural gas and other amenities such as mowing, garbage removal, community rooms, pools, and playgrounds.

There are over 38,000[¹³] trailer parks in the United States ranging in size from 5 to over 1,000 home sites. Although most parks appeal to meeting basic housing needs, some communities specialize towards certain segments of the market. One subset of mobile home parks, retirement communities, restrict residents to those age 55 and older. Another subset of mobile home parks, seasonal communities, are located in popular vacation destinations or are used as a location for summer homes. In New York State, as of 2019, there were 1,811 parks with 83,929 homes.[¹²]

Newer homes, particularly double-wides, tend to be built to much higher standards than their predecessors and meet the building codes applicable to most areas. That has led to a reduction in the rate of value depreciation of most used units.[14]

Additionally, modern homes tend to be built from materials similar to those used in site-built homes rather than inferior, lighter-weight materials. They are also more likely to physically resemble site-built homes. Often, the primary differentiation in appearance is that factory-built homes tend to have less of a roof slope so that they can be readily transported underneath bridges and overpasses. [citation needed]

The number of double-wide units sold exceeds the number of single-wides, which is due in part to the aforementioned zoning restrictions. Another reason for higher sales is the spaciousness of double-wide units, which are now comparable to site-built homes. Single-wide units are still popular primarily in rural areas, where there are fewer restrictions. They are frequently used as temporary housing in areas affected by natural disasters when restrictions are temporarily waived. [citation needed]

Another recent trend has been parks in which the owner of the mobile home owns the lot on which their unit is parked. Some of these communities simply provide land in a homogeneous neighborhood, but others are operated more like condominiums with club homes complete with swimming pools and meeting rooms which are shared by all of the residents, who are required to pay membership fees and dues.


By country

[edit]

Mobile home (or mobile-homes) are used in many European campgrounds to refer to fixed caravans, purpose-built cabins, and even large tents, which are rented by the week or even year-round as cheap accommodation, similar to the US concept of a trailer park. Like many other US loanwords, the term is not used widely in Britain. Citation needs

United Kingdom

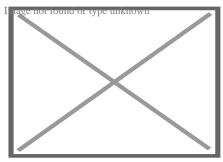
[edit]



A mobile home marketed as a holiday home

Mobile Homes or Static Caravans are popular across the United Kingdom. They are more commonly referred to as Park Homes or Leisure Lodges, depending on if they are marketed as a residential dwelling or as a second holiday home residence.

Residential Mobile homes (park homes) are built to the BS3632 standard. This standard is issued by the British Standards Institute. The institute is a UK body who produce a range of standards for businesses and products to ensure they are fit for purpose. The majority of residential parks in the UK have a minimum age limit for their residents, and are generally marketed as retirement or semi-retirement parks. Holiday Homes, static caravans or holiday lodges aren't required to be built to BS3632 standards, but many are built to the standard.



A static caravan park on the cliffs above Beer, Devon, England

In addition to mobile homes, static caravans are popular across the UK. Static caravans have wheels and a rudimentary chassis with no suspension or brakes and are therefore transported on the back of large flatbed lorries, the axle and wheels being used for movement to the final location when the static caravan is moved by tractor or 4x4. A static caravan normally stays on a single plot for many years and has many of the modern conveniences normally found in a home.

Mobile homes are designed and constructed to be transportable by road in one or two sections. Mobile homes are no larger than 20 m \times 6.8 m (65 ft 7 in \times 22 ft 4 in) with an internal maximum height of 3.05 m (10 ft 0 in). Legally, mobile homes can still be defined as "caravans".

Static holiday caravans generally have sleeping accommodation for 6 to 10 people in 2, 3 or 4 bedrooms and on convertible seating in the lounge referred to as a 'pull out bed'. They tend towards a fairly "open-plan" layout, and while some units are double glazed and centrally heated for year-round use, cheaper models without double glazing or central heating are available for mainly summer use. Static caravan holiday homes are intended for leisure use and are available in 10 and 12 ft (3.0 and 3.7 m) widths, a small number in 13 and 14 ft (4.0 and 4.3 m) widths, and a few 16 ft (4.9 m) wide, consisting of two 8 ft (2.4 m) wide units joined. Generally, holiday homes are clad in painted steel panels, but can be clad in PVC, timber or composite materials. Static caravans are sited on caravan parks where the park operator of the site leases a plot to the caravan owner. There are many holiday parks in the UK in which one's own static caravan can be owned. There are a few of these parks in areas that are prone to flooding and anyone considering buying a sited static caravan needs to take particular care in checking that their site is not liable to flooding.


Static caravans can be rented on an ad-hoc basis or purchased. Purchase prices range from £25,000 to £100,000. Once purchased, static caravans have various ongoing costs including insurance, site fees, local authority rates, utility charges, winterisation and depreciation. Depending on the type of caravan and the park these costs can range from £1,000 to £40,000 per year.[¹⁵] Some park owners used to have unfair conditions in their lease contracts but the Office of Fair Trading has produced a guidance document available for download called Unfair Terms in Holiday Caravan Agreements

which aims to stop unfair practices.

Israel

[edit]

Main article: Caravan (Israel)



Posting of caravan in Mitzpe Hila, Israel, 1982

Many Israeli settlements and outposts are originally composed of caravans (Hebrew: $\tilde{A}f\hat{a}\in \tilde{A},\hat{A}\tilde{A}\tilde{A}f\hat{a}\in \tilde{A},\hat{A}\tilde{A}f\hat{a}\in \tilde{A},\hat{A}\tilde{A}f\hat{A}f\hat{A}\hat{A}\hat{A}f\hat{A}\hat{A}f\hat{A}\hat{A}f\hat{A}\hat{A}f\hat{A}\hat{A}f\hat{A}\hat{A}f\hat{A}\hat{A}f\hat{A}\hat{A}f\hat{A}\hat{A}f\hat{A}\hat{A}f\hat{A}\hat{A}f\hat{A}\hat{A}f\hat{A}\hat{A}f\hat{A}\hat{A}f\hat{A}\hat{$

Ãf—Ã,§Ãf—Ã,°Ãf—Ã,•Ãf—ââ,¬Â¢Ãf—ââ,¬Â¢Ãf—Ã,•Ãf—Ã, Ãf—ââ€ caravanim). They are constructed of light metal, are not insulated but can be outfitted with heating and air-conditioning units, water lines, recessed lighting, and floor tiling to function in a full-service capacity. Starting in 2005, prefabricated homes, named caravillas (Hebrew:

Ãf—Ã,§Ãf—Ã,°Ãf—ââ,¬Â¢Ãf—ââ,¬Â¢Ãf—ââ,¬Â¢Ãf—â"¢Ãf—Ã..."Ãf—ââ,¬Â¢Ã, a portmanteau of the words caravan, and villa, begin to replace mobile homes in many Israeli settlements.

Difference from modular homes

[edit]

Main article: Modular home

Because of similarities in the manufacturing process, some companies build both types in their factories. Modular homes are transported on flatbed trucks rather than being towed, and lack axles and an automotive-type frame. However, some modular homes are towed behind a semi-truck or toter on a frame similar to that of a trailer. The home is usually in two pieces and is hauled by two separate trucks. Each frame has five or more axles, depending on the size of the home. Once the home has reached its location, the axles and the tongue of the frame are then removed, and the home is set on a concrete foundation by a large crane.

Both styles are commonly referred to as factory-built housing, but that term's technical use is restricted to a class of homes regulated by the Federal National Mfd. Housing Construction and Safety Standards Act of 1974.

Most zoning restrictions on the homes have been found to be inapplicable or only applicable to modular homes. That occurs often after considerable litigation on the topic by affected jurisdictions and by plaintiffs failing to ascertain the difference. Most modern modulars, once fully assembled, are indistinguishable from site-built homes. Their roofs are usually transported as separate units. Newer modulars also come with roofs that can be raised during the setting process with cranes. There are also modulars with 2 to 4 storeys.

Gallery

[edit]

Construction starts with the frame.

0

Image not found or type unknown

Construction starts with the frame.

Interior wall assemblies are attached.

0

Image not found or type unknown

Interior wall assemblies are attached.

Roof assembly is set atop home.

0

Image not found or type unknown

Roof assembly is set atop home.

Drywall is completed.

С

Image not found or type unknown

Drywall is completed. Home is ready for delivery to site.

0

Image not found or type unknown

Home is ready for delivery to site.

o A modern "triple wide" home, designed to look like an adobe home

Image not found or type unknown

A modern "triple wide" home, designed to look like an adobe home A mobile home is being moved, California.

0

Image not found or type unknown

A mobile home is being moved, California.

A mobile home being prepared for transport

Image not found or type unknown

A mobile home being prepared for transport

See also

- [edit]

 o Housing portal
 - All Parks Alliance for Change
 - Campervan
 - Construction trailer
 - Houseboat
 - Manufactured housing
 - Modular home
 - Motorhome
 - Nomadic wagons
 - Recreational vehicle
 - Reefer container housing units
 - Small house movement
 - Trailer (vehicle)
 - Trailer Park Boys
 - Trailer trash
 - Vardo
 - Prefabricated home

References

[edit]

- 1. * "Part 17, Mobile Home Parks". ny.gov.
- 2. ^ "Mobile Manufactured Homes". ct.gov. Retrieved 28 March 2018.
- 3. ^ "Caravan Repairs? Great Caravan Repair Deals!". canterburycaravans.com.au.
- 4. ^ "Titles for Mobile Homes". AAA Digest of Motor Laws.
- 5. Andrews, Jeff (January 29, 2018). "HUD to explore deregulating manufactured housing". Curbed. Archived from the original on 2018-01-29. Retrieved 2019-04-19.
- 6. A Hackett, Thomas (January 11, 1997). "Extra-wide homes to take to the road". News & Observer. p. A3.

- 7. ^ Mitchell, Kirsten B. (January 10, 1997). "Wider trailer transport OK'd". Star-News p. 1A.
- 8. ^ **a b** Whitacre, Dianne (December 2, 1999). "Mobile-Home Makers Look to Squeeze on N.C. Roads". The Charlotte Observer. p. 1C.
- 9. ^ "Study: Keep Curbs on Transporting Wide Mobile Homes". The Charlotte Observer. December 1, 1997. p. 4C.
- 10. A Bonner, Lynn (January 7, 2000). "Program for wide mobile homes extended". News & Observer. p. A3.
- 11. ^ "Wide mobile homes given final approval". News & Observer. June 3, 2000. p. A3.
- 12. ^ **a b** Liberatore, Wendy (January 23, 2022). "Saratoga County's mobile home parks a sign of an affordable housing crisis". www.timesunion.com. Retrieved January 23, 2022.
- 13. ^ "Database of Mobile Home Parks in the United States". Retrieved 2009-02-17.
- 14. A "Homes". Answers.com. Retrieved 2006-09-12.
- 15. ^ "Cost of a static caravan or lodge". StaticCaravanExpert. 28 December 2020. Retrieved 2021-03-07.

Further reading

[edit]

- Benson, J. E. (1990). Good neighbors: Ethnic relations in Garden City trailer courts. *Urban Anthropology*, 19, 361–386.
- Burch-Brown, C. (1996). Trailers. Charlottesville: University Press of Virginia. Text by David Rigsbee.
- Geisler, C. C., & Mitsuda, H. (1987). Mobile-home growth, regulation, and discrimination in upstate New York. *Rural Sociology*, 52, 532–543.
- Hart, J. F., Rhodes, M. J., & Morgan, J. T. (2002). The unknown world of the mobile home. Baltimore: Johns Hopkins University Press.
- MacTavish, K. A., & Salamon, S. (2001). Mobile home park on the prairie: A new rural community form. *Rural Sociology*, 66, 487–506.
- Moore, B. (2006). Trailer trash: The world of trailers and mobile homes in the Southwest. Laughlin: Route 66 Magazine.
- Thornburg, D. A. (1991). Galloping bungalows: The rise and demise of the American house trailer. Hamden: Archon Books.
- Wallis, A. D. (1991). Wheel estate: The rise and decline of mobile homes. New York: Oxford University Press.

External links

[edi	t]					
lmage/	not f	ound	or	type	unkno	wn

Wikimedia Commons has media related to *Mobile homes*.

- o Regulating body in the UK
- o US Federal Manufactured Home Construction and Safety Standards

About Royal Supply Inc

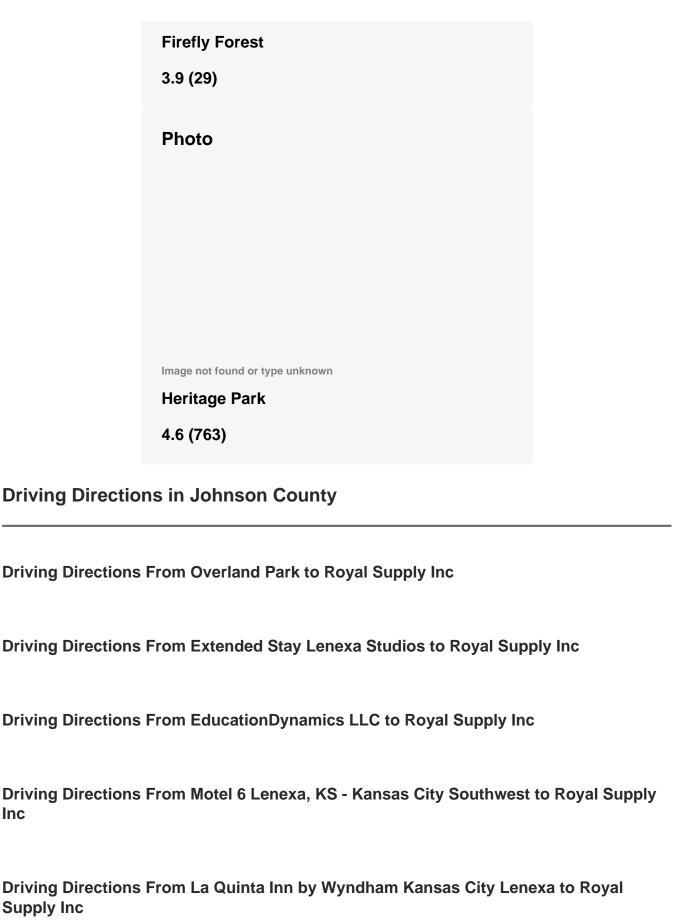
Photo

Image not found or type unknown

Things To Do in Johnson County

Photo Image not found or type unknown Overland Park Arboretum & Botanical Gardens 4.8 (3513) Photo

South Lake Park
4.6 (1019)
Photo
Image not found or type unknown
Ernie Miller Park & Nature Center
4.7 (890)
Photo
large and found on the company
Image not found or type unknown Ensor Park & Museum
4.9 (19)
Photo



Inc

Supply Inc

https://www.google.com/maps/dir/Tapco+Products+Co/Royal+Supply+Inc/@38.928494.7674183,14z/data=!3m1!4b1!4m14!4m13!1m5!1m1!1sChIJxaWh6QCVwlcR_zHLDe94.7674183!2d38.9284245!1m5!1m1!1sChIJ_XoYwMj7wlcRCNrQGPAF00Y!2m2!1d-94.7597267!2d38.9453734!3e0

https://www.google.com/maps/dir/ECS+Inc.+International/Royal+Supply+Inc/@38.9394.7635766,14z/data=!3m1!4b1!4m14!4m13!1m5!1m1!1sChIJD9e9KG2-wlcREXviM5iw3rc!2m2!1d-94.7635766!2d38.9306222!1m5!1m1!1sChIJ_XoYwMj7wlcRCNrQGPAF00Y!2m2!1d-94.7597267!2d38.9453734!3e3

https://www.google.com/maps/dir/La+Quinta+Inn+by+Wyndham+Kansas+City+Lene 94.7299116,14z/data=!3m1!4b1!4m14!4m13!1m5!1m1!1sChIJBydF-bSUwlcRBc-jwxUBYos!2m2!1d-94.7299116!2d38.9575352!1m5!1m1!1sChIJ_XoYwMj7wlcRCNrQGPAF00Y!2m2!1d-94.7597267!2d38.9453734!3e0

Driving Directions From Firefly Forest to Royal Supply Inc

Driving Directions From Heritage Park to Royal Supply Inc

Driving Directions From TimberRidge Adventure Center to Royal Supply Inc

Driving Directions From South Lake Park to Royal Supply Inc

Driving Directions From Firefly Forest to Royal Supply Inc

Driving Directions From Firefly Forest to Royal Supply Inc

https://www.google.com/maps/dir/Johnson+County+Museum/Royal+Supply+Inc/@394.6682275,14z/data=!3m1!4b1!4m14!4m13!1m5!1m1!1sunknown!2m2!1d-

94.6682275!2d38.9697731!1m5!1m1!1sChIJ_XoYwMj7wlcRCNrQGPAF00Y!2m2!1d-94.7597267!2d38.9453734!3e0

https://www.google.com/maps/dir/Firefly+Forest/Royal+Supply+Inc/@38.8776825,-94.6869656,14z/data=!3m1!4b1!4m14!4m13!1m5!1m1!1sunknown!2m2!1d-94.6869656!2d38.8776825!1m5!1m1!1sChlJ_XoYwMj7wlcRCNrQGPAF00Y!2m2!1d-94.7597267!2d38.9453734!3e0

https://www.google.com/maps/dir/Johnson+County+Museum/Royal+Supply+Inc/@394.6682275,14z/data=!3m1!4b1!4m14!4m13!1m5!1m1!1sunknown!2m2!1d-94.6682275!2d38.9697731!1m5!1m1!1sChIJ_XoYwMj7wlcRCNrQGPAF00Y!2m2!1d-94.7597267!2d38.9453734!3e0

Reviews for Royal Supply Inc

Royal Supply Inc

Image not found or type unknown william mann

(5)

Needed an exterior door in a hurry after storm damaged mine. All the big box stores were days or weeks out on a 34x76 door. Google lead me here, I went in, asked if he had one that size, took me in their warehouse and showed me several options. Found a door I liked, and they had all the additional hardware to install I needed. One stop shop, friendly and helpful. Priced right too.

Royal Supply Inc

Image not found or type unknown

J.

(1)

Terrible AC install. Skimped on 90°c fittings for the electric conduit under my house, they used black electrical tape instead, I look under my house to find bare wires that are not in a conduit which is an electrical safety no no and could lead to my house burning down. Left a massive gaping hole in my insulation leaving me to deal with itchy fiberglass myself which I only discovered after a summer of high electricity bills due to terrible insulation.

Royal Supply Inc

Image not found or type unknown

Caleb Roye

incredibly helpful staff. very educated on products and installation.

Royal Supply Inc

Image not found or type unknown

Donald Waggoner



I received a furnace installment from this place and was extremely happy with the furnace installation, but during the installation, they did something to completely make my hot water heater not work. They installed it on Friday at noon, and by the time I realized I had no hot water, it's after they closed, which left me with no hot water. Update: I had to call someone else out to help get my hot water heater fixed and operating correctly. While I am extremely grateful to the company for installing a great furnace, my final review will stay at 4 stars for the fact that the team did not address the hot water heater back to working order. I may use them for further things in the future, but I must leave this review to help others not have the same issues as me.

Royal Supply Inc

Image not found or type unknown

Ashley Foster

(5)

In a rush we had to replace our tub/surround in our home. We ordered online with another supplier and had a HORRIBLE experience. A friend recommended Royal Supply and they had exactly what we needed. We paid, loaded our trailer and were gone in less than 15 minutes. They are friendly and very helpful. Would definitely recommend to family and friends.

Approaches to Funding Major System Upgrades View GBP

Check our other pages:

- Considering Payment Plans for Costly Equipment
- Checking Zoning Rules for External AC Installations
- Strategies for Saving on Seasonal Tune Up Costs
- Following Guidelines for Proper Refrigerant Handling
- Identifying Common Violations During Inspections

Frequently Asked Questions

What financing options are available for upgrading seasonal HVAC systems?

Several financing options exist for upgrading seasonal HVAC systems, including bank loans, manufacturer financing programs, utility company rebates and incentives, leasing arrangements, and government grants or tax credits. Each option has its own terms and benefits that should be carefully evaluated.

How can energy savings from an upgraded HVAC system offset the cost of investment?

Upgrading to a more efficient HVAC system can significantly reduce energy consumption, leading to lower utility bills. These savings can help offset the initial investment over time. Its important to conduct a cost-benefit analysis to estimate potential savings and determine the payback period for the upgrade.

Are there any government programs or incentives specifically designed to support HVAC system upgrades?

Yes, various government programs offer financial incentives such as tax credits, rebates, or low-interest loans aimed at promoting energy efficiency improvements in HVAC systems. These programs can vary by location and may have specific eligibility criteria, so its advisable to check with local authorities or utility companies for available opportunities.

Royal Supply Inc

Phone: +18164837979

City: Lenexa

State : KS

Zip : 66215

Address : Unknown Address

Google Business Profile

Company Website: https://royal-durhamsupply.com/locations/lenexa-kansas/

Sitemap

Privacy Policy

About Us